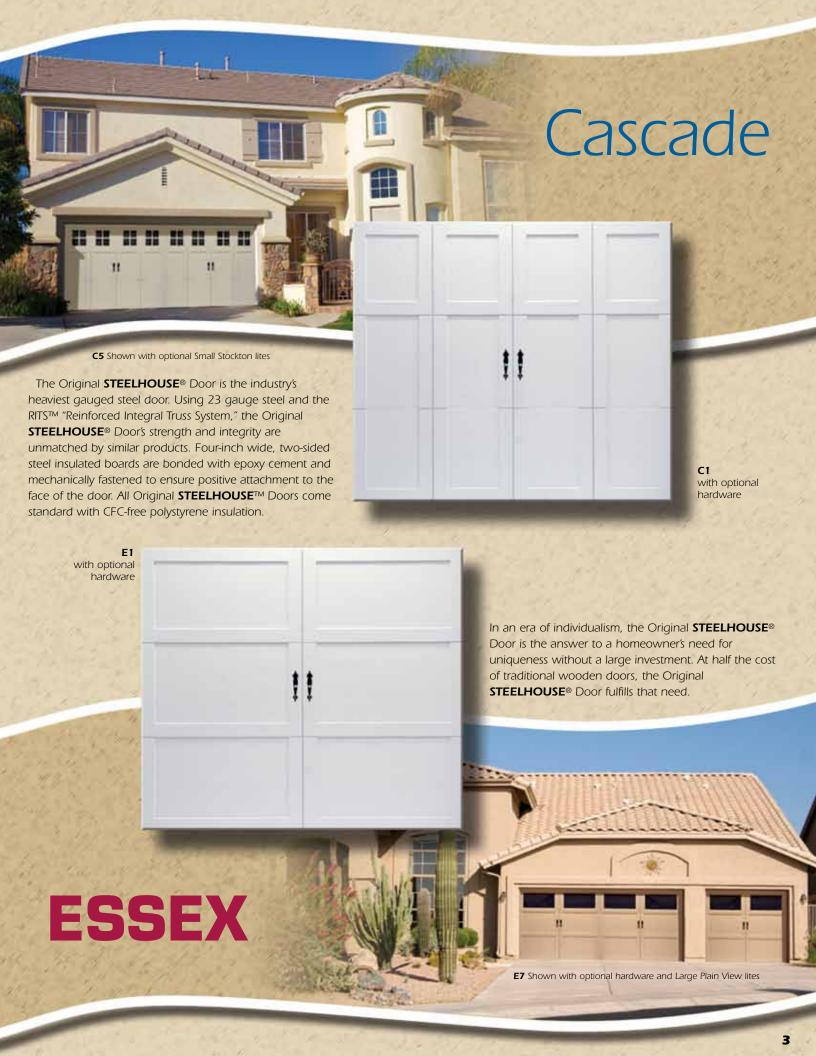


THE STANDARD IN


STEEL CARRIAGE DOORS











### **Steelhouse Specifications**

Original STEELHOUSE® Modern Carriage Door Series Specifications Sections are 2-inches thick in 24-inch and 28-inch heights and are manufactured from heavy-duty 23 gauge hot-dipped galvanized steel. Sections are prime painted white and rotary embossed with a woodgrain texture. Tongue and groove meeting rails are roll formed into the panel incorporating the RITS reinforced integral truss system. CFC- free polystyrene insulation with a 20 mil high impact vinyl or 25 gauge woodgrain embossed steel backer provides the insulation for the section. Vertical stile members are 19 gauge hot-dipped galvanized I-beams pre-painted white to match the interior color of the door. Textured steel "C" channel, foam filled, facing boards 4" x .5625" are laminated to the face of the steel door with mechanical fasteners and an epoxy based cement. Bottom sections are reinforced with an aluminum "L" reinforcement angle mechanically fastened and bonded to the bottom of the section for supporting a replaceable UV protected grooved weather seal.

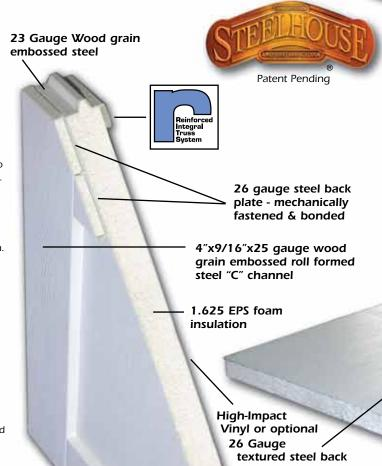
INSULATION: CFC-free polystyrene insulation with a rigid high impact vinyl back skin with an R-factor of 6.25, or a 26 gauge steel woodgrain embossed back skin. Calculated door section R-Values are in accordance with DASMA TDS-163.

H-3 HARDWARE AND TRACK: Heavy Duty commercial top and bottom fixtures with 14 gauge wide body hinges. 10 Ball white nylon rollers, galvanized torsion tube, coated spring wire, self-locking fasteners, red interior lift handles, interior lock, and .051 Vertical tracks and .060 Horizontal track.

COLOR: All doors are primed, painted white from the factory and require postpainting. The examples shown have been painted to show some of the possibilities that further enhance the wood effect.

Warranty: Is a limited lifetime warranty. Contact your distributor for additional information.

Products offered by First United Door Technologies, L.L.C. and its subsidiaries are covered by issued and pending US patents. The product names indicate approved use of the terms and are trademarks and registered marks are owned by First United Door Technologies, L.L.C.





## **Upgrade Options**

## Original STEELHOUSE® Series Optional Top Section Designs



**DESIGNER GLASS OPTIONS:** Nine glass designs are available, and the glass types offered are: DSB clear, Tinted, Obscure, and Seedie. \*Large glass lites are not available with Seedie or Obscure glass.

The original STEELHOUSE®

Modern Carriage Door is rotary embossed with directionally accurate woodgrain texture.

#### **MODELS:**

Andover, Bradford, Cascade, Essex, Pinehurst, Ranchero, Sage Creek, Tehama and Woodview

#### **WIDTHS & HEIGHTS:**

Widths: 8′, 9′, 10′, 16′, & 18′ Heights: 7′ (3 section), & 8′ (4 section)

### **Carriage Door Hardware**

Introducing a new series of low-cost, affordable and durable Carriage Door Hardware. We have the hardware to match your design, giving you the authentic look of a classic Carriage House Door.






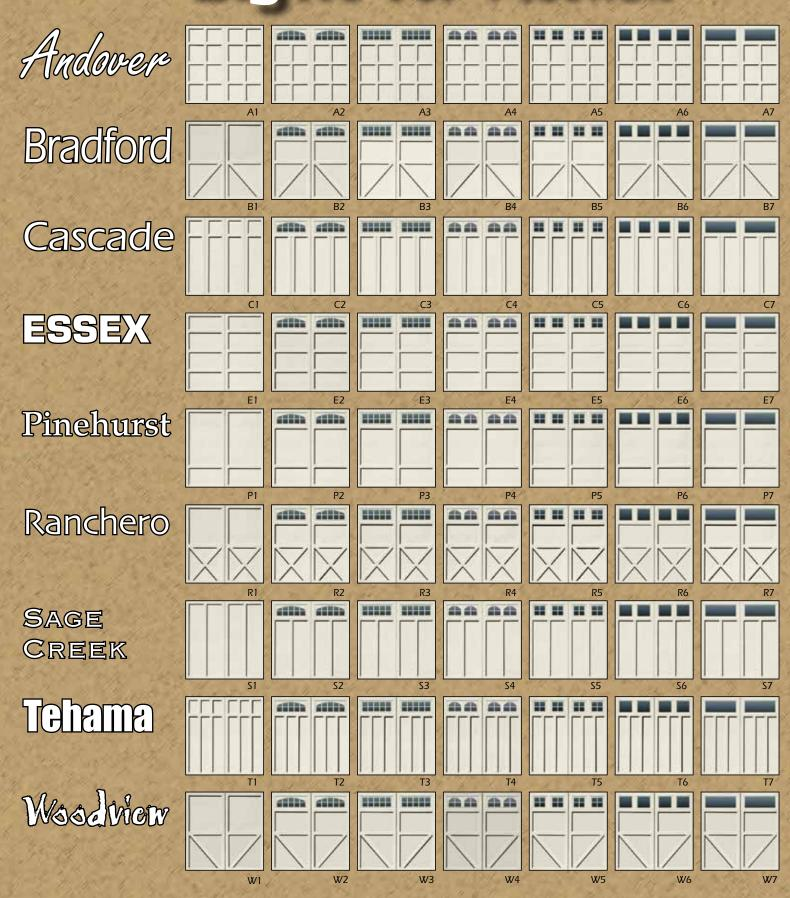
Hardware is available only in black. All hardware includes black screws. Patents pending.


# Seven ft. 3-SECTION





# Eight ft. 4-SECTION















Before After Before After

## Why buy the Original STEELHOUSE Door? Here are a few simple reasons:

Beauty - Variety - Functionality - Durability - Cost effective

# STEELHOUSE... Simply the Best!

The Original **STEELHOUSE®** Door is an innovative "Modern Carriage Door," manufactured entirely of steel.

The Original **STEELHOUSE®** garage doors have two-sided steel insulated facing boards that are textured, roll formed and laminated to steel backers and then mechanically fastened and bonded to a 23 gauge steel section.

A "Reinforced Integral Truss System"(RITS™) gives the Original **STEELHOUSE®** doors strength and rigidity that is unmatched by similar products. In addition to their distinctive style and curb appeal, the Original **STEELHOUSE®** (patent pending) doors are half the weight and cost of wooden doors. Virtually maintenance-free, the Original **STEELHOUSE®** doors will not warp, crack, or split. Quite simply, it doesn't get better than that.

Limited Lifetime Warranty: Contact your distributor for additional information.

### 1st United Door Technologies

7255 S. Kyrene • Tempe, Arizona 85283 Phone: 480-705-6632 • Fax: 480-705-8497 Toll free: 866-366-7636 sales@firstudt.com





Products offered by 1st United Door Technologies, L.L.C. and is subsidiaries are covered by issued and pending US patents. The following product names indicate approved use of the terms and are trademarks and registered marks owned by 1st United Door Technologies, L.L.C.: Steelhouse<sup>®</sup>, Woodie Plank<sup>™</sup>, Steel Panel<sup>™</sup>, Laredo Series<sup>™</sup>, Grande Series<sup>™</sup>, Mission Series<sup>™</sup>, RITS<sup>™</sup> and Reinforced Integral Truss System<sup>™</sup>, The Real Steel Deal<sup>™</sup>.





www.steelhousedoor.com STEELHOUSE 07-12